

CYLINDER®

SCONCE

THE CYLINDER SERIES IS A SYSTEM OF FIXTURES THAT ELEVATE THE EXPERIENCE OF FUNCTIONAL LIGHTING. AN ADJUSTABLE HEAD EXTEND FROM AN ELEGANT ARMATURE TO PROVIDE FUNCTIONAL LIGHT.

A P P A R A T U S

CYLINDER®

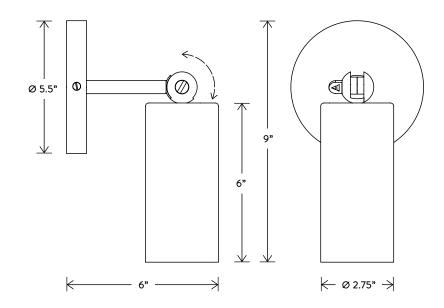
DIMENSIONS: 9" H, 5.5" W, 6" D APPROXIMATE WEIGHT: 5 LBS

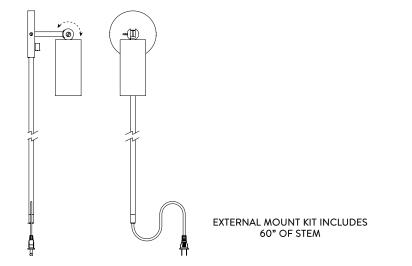
120 V LAMPING:

1 DIMMABLE LED PAR20 BULB 7W EACH 7W 2700K BULB INCLUDED

240V LAMPING: 1 DIMMABLE LED PAR20 BULB 5W EACH 5W 2700K BULB INCLUDED

UL / CE APPROVED VOLTAGE: 120-240



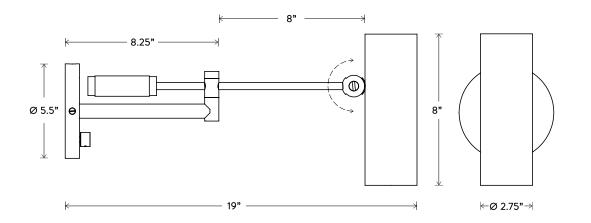


APPARATUS



CYLINDER[®] SWING ARM SCONCE THE CYLINDER SERIES IS A SYSTEM OF FIXTURES THAT ELEVATE THE EXPERIENCE OF FUNCTIONAL LIGHTING. AN ADJUSTABLE PIVOTING HEAD AND ROTATING ARM PROVIDE FUNCTIONAL LIGHT WITH AN ELEGANT ARMATURE. BRASS TURN-DIMMER KNOB AND LEATHER COVERED COUNTERWEIGHT.

A P P A R A T U S



CYLINDER[®] SWING ARM SCONCE

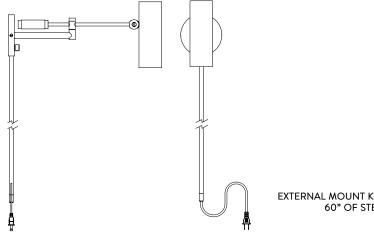
DIMENSIONS: 8" H, 5.5" W, 19" D APPROXIMATE WEIGHT: 5 LBS

120 V LAMPING: 1 DIMMABLE LED PAR20 BULB 7W EACH

7W 2700K BULB INCLUDED

240V LAMPING: 1 DIMMABLE LED PAR20 BULB 5W EACH 5W 2700K BULB INCLUDED

UL / CE APPROVED VOLTAGE: 120-240



EXTERNAL MOUNT KIT INCLUDES 60" OF STEM

APPARATUS